

Weekly Flu Surveillance Report

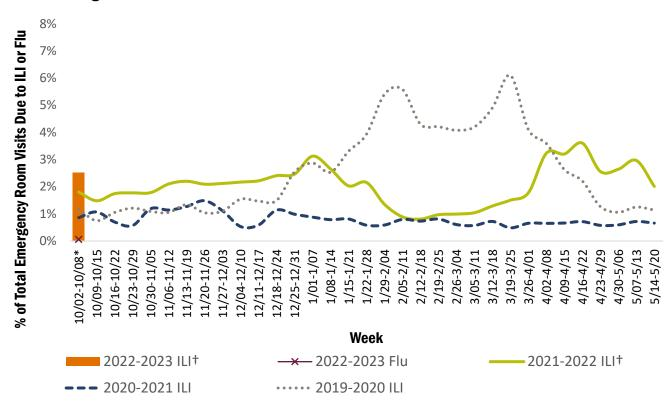
2022/2023 Flu Season

Timeframe: 10/02/2022 - 10/08/2022

- This is the start of the 2022 2023 flu season.
- The Influenza-like Illness (ILI) activity level is minimal in Vermont.
 For a description of national influenza activity levels, please <u>click here</u>§.
- COVID-19 and other respiratory illnesses are also being spread during this flu season.
 Vaccination and respiratory illness prevention strategies are recommended. Follow these links for up-to-date <u>Vermont</u> and <u>national</u> COVID-19 data.

Syndromic Surveillance

Vermont Emergency Room and Urgent Care Visits for Influenza-like Illness or Diagnosed Influenza



§ The CDC flu overview page is down at the time of report publishing. It is expected to return to normal function at the link provided. Please direct questions to hilary.fannin@vermont.gov if needed.

^{*}ESSENCE has experienced unexpected interruptions to data processing during this period. Interpret with caution

[†]The definition of Influenza-like Illness (ILI) was updated in September 2021 to no longer exclude patients with another diagnosed non-influenza illness. The 2021-22 season's ILI data are not directly comparable to previous seasons due to this change.

Flu Surveillance Report

Illness Definitions

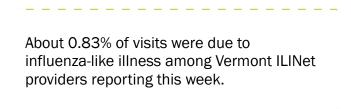
Influenza-like Illness (ILI): determined using the patient's chief complaint and/or discharge diagnosis. ILI is the presence of a fever equal to or exceeding 100°F with the addition of cough or sore throat. As of 2021, the ILI definition no longer excludes patients with another diagnosed non-influenza illness.

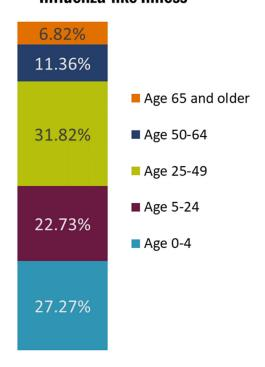
Influenza (Flu): determined by the patient's chief complaint of a fever with the addition of cough or sore throat and a discharge diagnosis of influenza.

ILINet Sentinel Provider Data

This surveillance data is based upon reports submitted by ILINet, a nationwide group of medical offices that act as influenza sentinels. Sentinel providers report the number of patients with an influenza-like illness (ILI) seen by their practices each week.

Age Distribution of Patients with an Influenza-like Illness





Laboratory Data

The **Health Department Lab** performs surveillance subtype testing to determine the type of flu, for example H3, H1N1, etc. This information helps determine the circulating virus strains, not the spread of flu virus.

Type and Subtype	This week: 10/02/22-10/08/22	Season so far: 10/02/22-10/08/22
Flu A H3	0	0
Flu A H1N1	0	0
Flu B	0	0

Flu Surveillance Report

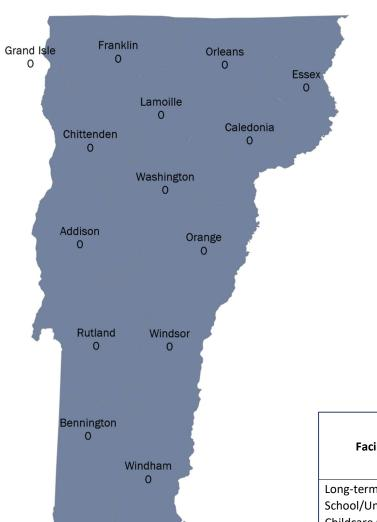
The **National Respiratory and Enteric Virus Surveillance System** (NREVSS) collects data on the number of PCR flu tests performed by participating Vermont labs and how many were positive. This helps determine flu activity in the community.

0.28% of PCR tests run this week were positive.

Reported Outbreaks

Institutional outbreaks of flu or influenza-like illness (excluding respiratory illnesses not caused by influenza viruses, e.g. COVID-19) are reportable to the Health Department.

Number of Influenza-like Illness and Influenza Lab Confirmed Outbreaks, 10/02/2022 - 10/08/2022



Facility Type	# of Outbreaks 10/02/22- 10/08/22	Full Season 10/02/22- 10/08/22
Long-term Care Facility	0	0
School/University	0	0
Childcare Center	0	0
Other	0	0

For more information: Hilary Fannin hilary.fannin@vermont.gov