

June 4, 2025

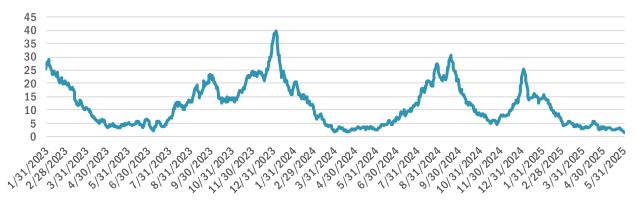
#### Report Timeframe: May 25 to May 31, 2025

Current Vermont Department of Health recommendations on preventing COVID-19.

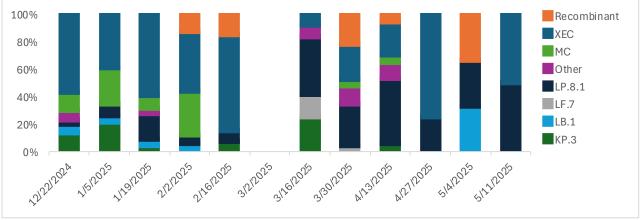
# **Syndromic Surveillance**

The Electronic Surveillance System for the Early Notification of Community-based Epidemics (ESSENCE) reflects all visits from participating emergency departments (ED). The chart below shows a rolling seven-day average of all ED visits in Vermont hospitals that include a COVID-19 diagnosis (emergency and non-emergency, in- and outpatient visits).

#### **Emergency Department Visits with COVID-19 Diagnosis** Seven-Day Rolling Average, Vermont Hospitals



## **Variant Proportions - Clinical Specimens**



**LP.8.1 and XEC are the most common circulating variants.** Limited specimen quantities may impact proportion accuracy particularly starting on 4/27. Data from 3/2-3/15 are delayed. For more timely data, see the <u>National SARS-CoV-2 Genomic Surveillance System</u> which includes data from Vermont and other states. Source: Vermont Department of Health Whole Genome Sequencing program.

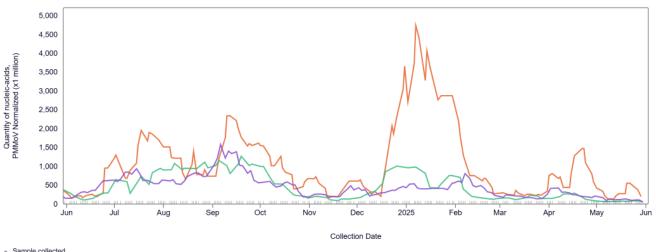
## Weekly COVID-19 Surveillance Report – June 4, 2025

#### Virus Concentrations and Trends – Wastewater Monitoring

Concentrations are low at all sites: South Burlington, Essex Junction, Middlebury, Ludlow, St. Albans, Montpelier, and Burlington. Some week-to-week fluctuation is expected.

Montpelier, South Burlington and Essex Junction wastewater districts participate in WastewaterSCAN. The graph below shows COVID-19 levels and trends over time in these districts.

SARS-CoV-2, Vermont



Sample collected

Montpelier, VT (Montpelier Water Resource Recovery Facility)

South Burlington, VT (South Burlington-Airport Parkway WWTF) Essex Junction, VT (City of Essex Junction Wastewater Treatment Facility)

Data for Burlington's Main plant is available through Burlington's Wastewater Monitoring Report.

## **COVID-19 Outbreaks Reported**

For purposes of this report, an outbreak is defined as three or more epidemiologically linked cases of COVID-19, where at least one case has been laboratory or clinically confirmed as COVID-19.

Facility type	New Outbreaks Reported 5/27- 6/2
Long-term Care (LTC)	2
Non-LTC Healthcare	-
Correctional Facility	-
School/childcare	-
Other	-

County	New Outbreaks Reported 5/27-6/2
Addison	-
Bennington	2
Caledonia	-
Chittenden	-
Essex	-
Franklin	-
Grand Isle	-
Lamoille	-
Orange	-
Orleans	-
Rutland	-
Washington	-
Windham	-
Windsor	-

For more information about this report, please contact john.davy@vermont.gov