

Weekly COVID-19 Surveillance Report

May 8, 2024

Report Timeframe: April 28 to May 4, 2024

Current Vermont Department of Health recommendations on <u>Preventing COVID-19</u> (healthvermont.gov).

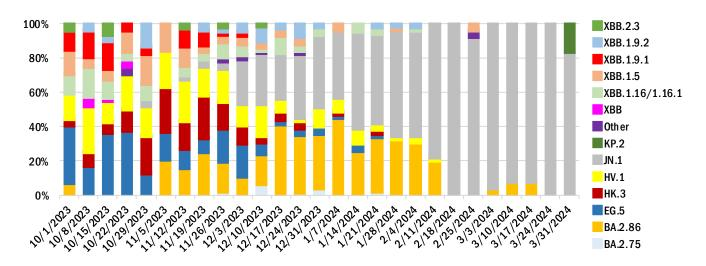
Syndromic Surveillance

The Electronic Surveillance System for the Early Notification of Community-based Epidemics (ESSENCE) reflects all visits from participating emergency departments (ED). The chart below shows a rolling seven-day average of all ED visits in Vermont hospitals that include a COVID-19 diagnosis (emergency and non-emergency, in- and outpatient visits).

Emergency Department Visits with COVID-19 Diagnosis Seven-Day Rolling Average, Vermont Hospitals

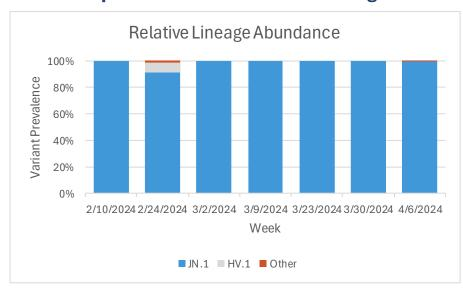


Variant Proportions - Clinical Specimens



JN.1 is the dominant circulating variant. KP.2 was first detected during the week of 3/31/24. (Sources: LabCorp, Quest, Helix, Health Department Whole Genome Sequencing program).

Variant Proportions - Wastewater Monitoring



JN.1 is the dominant circulating variant.

Samples from two wastewater sites, Brattleboro and Ludlow, are sequenced to estimate the proportion of circulating variants.

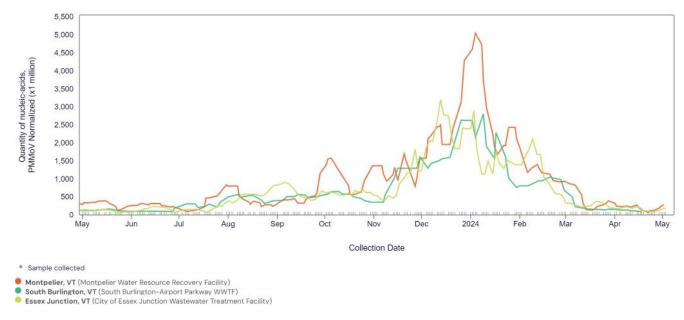
Source: Centers for Disease Control and Prevention National Wastewater Surveillance System

Virus Concentrations and Trends - Wastewater Monitoring

Concentration levels are slightly elevated at some sites but generally remain low. Some week-to-week fluctuation is expected.

Montpelier, South Burlington and Essex Junction wastewater districts participate in <u>WastewaterSCAN</u>. The graph below shows COVID-19 levels and trends over time in these districts.

SARS-CoV-2, Vermont



Data for sites in Bennington, Chittenden, Franklin, and Windsor Counties are available on the <u>Biobot Analytics</u> website. Data for Burlington's North and Main plants are available through <u>Burlington's Wastewater Monitoring Report</u>.

Weekly COVID-19 Surveillance Report - May 8, 2024

Identified Cases

VermontWeekly Case Counts/Rates



Note: Case counts and rates are calculated by *confirmed* and *probable* cases reported to the Health Department.

To calculate rates, counts are divided by 2021 Vermont population estimates for the respective category and expressed per 100,000 in each category.

Due to a high number of cases missing race/ethnicity data, rates are not provided for race/ethnicity categories.

COVID-19 Outbreaks Reported April 30 to May 6

For purposes of this report, an outbreak is defined as three or more epidemiologically linked cases of COVID-19, where at least one case has been laboratory or clinically confirmed as COVID-19.

Facility type	New Outbreaks Reported 4/30 - 5/6				
Long-term Care (LTC)	-				
Non-LTC Healthcare	-				
Correctional Facility	-				
School/childcare	-				
Other	-				

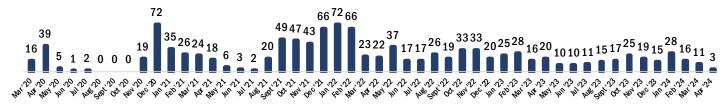
County	New Outbreaks Reported 4/30 - 5/6					
Addison	-					
Bennington	-					
Caledonia	-					
Chittenden	-					
Essex	-					
Franklin	-					
Grand Isle	-					
Lamoille	-					
Orange	-					
Orleans	-					
Rutland	-					
Washington	-					
Windham	-					
Windsor	-					

Weekly COVID-19 Surveillance Report - May 8, 2024

Cumulative COVID-19 Deaths as of May 4, 2024

	Age group									
Total	Under 10	10-19	20-29	30-39	40-49	50-59	60-69	70-79	80+	
1147	1	0	2	11	20	75	113	262	663	_

Monthly COVID-19 Deaths



Note: Deaths are from registered death certificates and represent preliminary data. A change in death count may represent new deaths, corrections, or other updates.

Data Source: Vermont Department of Health Vital Statistics System.

For more information about this report, please contact john.davy@vermont.gov