Current Marijuana Use and Other Risk Behaviors: Report for Grand Isle County 2015 Vermont Youth Risk Behavior Survey

Marijuana Use Among Vermont and **Grand Isle County High School Students**

Overall, 37% of Vermont high school students reported ever using marijuana in 2015. In the last 30 days, 22% of students reported marijuana use.

Students in Grand Isle County were as likely as students across the state to have ever used marijuana. Overall, 33% of Grand Isle County high school students reported ever using marijuana in 2015. In the last 30 days, 26% of Grand Isle County students reported marijuana use.

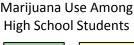
Among Grand Isle County students using marijuana in the past 30 days, 33% reported rarely using it (1-2 times), 39% used it occasionally (3-19 times), and 29% reported frequent use (20+ times). There were no differences in frequency of use compared to the state average.

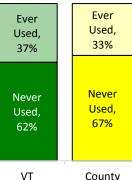
Following are a series of tables looking at protective factors (e.g., believing they matter to people in their community) and risk behaviors (e.g., substance use) by frequency of marijuana use, among current users. Thus, among students who use marijuana X times per month, the percent who also experienced Y.

Family and Community Engagement

As marijuana use increases, perceptions about ones' school and community, after school involvement and average grades earned tend to decrease.

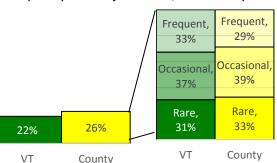
	Marijuana Use Frequency	Vermont	Grand Isle County	Comparison to VT
Believe they matter to people in their community	Rare Use	47%	N/A	N/A
	Occasional Use	43%	N/A	N/A
	Frequent Use	35%	N/A	N/A
Believe teachers really care about them	Rare Use	54%	NA	NA
	Occasional Use	51%	NA	NA
	Frequent Use	44%	NA	NA
Talked to their parents about school at least 1x / week	Rare Use	75%	85%	No difference
	Occasional Use	69%	78%	No difference
	Frequent Use	63%	N/A	N/A
Earned mostly A's and B's	Rare Use	76%	NA	NA
	Occasional Use	69%	N/A	N/A
	Frequent Use	55%	NA	NA
Participated in extracurricular activities for 10 or more hours / week	Rare Use	25%	N/A	N/A
	Occasional Use	20%	N/A	N/A
	Frequent Use	16%	NA	NA





County

Frequency of Marijuana Use, Past 30 days





Perceptions of Marijuana Use and Associations with Other Substance Use

Overall, as marijuana use increases, student perceptions of marijuana use as wrong or risky decreases. Use of other substances also increases as marijuana use increases.

	Marijuana Use Frequency	Vermont	Grand Isle County	Comparison to VT
Believe it is wrong or very wrong for someone their age to use marijuana regularly	Rare Use	15%	N/A	N/A
	Occasional Use	8%	N/A	N/A
	Frequent Use	5%	N/A	N/A
Believe their parents would think it is wrong or very wrong to use marijuana regularly	Rare Use	66%	69%	No difference
	Occasional Use	53%	69%	No difference
	Frequent Use	30%	57%	No difference
Ever misused a prescription drug	Rare Use	17%	NA	NA
	Occasional Use	29%	NA	NA
	Frequent Use	54%	NA	NA
Used marijuana before age 13	Rare Use	8%	N/A	N/A
	Occasional Use	18%	N/A	N/A
	Frequent Use	43%	N/A	N/A
Smoked cigarettes before age 13	Rare Use	8%	N/A	N/A
	Occasional Use	14%	NA	NA
	Frequent Use	32%	N/A	N/A
Drank 5+ drinks in a row, past 30 days	Rare Use	36%	N/A	N/A
	Occasional Use	50%	61%	No difference
	Frequent Use	62%	N/A	N/A
Used any tobacco past 30 days	Rare Use	47%	N/A	N/A
	Occasional Use	69%	62%	No difference
	Frequent Use	83%	N/A	N/A

Associations with Mental Health and Other Risk Behaviors

As frequency of recent marijuana use increases, indicators of suicidality, feelings of hopelessness and other risk behaviors increase.

	Marijuana Use Frequency	Vermont	Grand Isle County	Comparison to VT
Felt sad or hopeless for 2+ weeks, past year	Rare Use	33%	N/A	N/A
	Occasional Use	36%	N/A	N/A
	Frequent Use	42%	N/A	N/A
Attempted suicide, past year	Rare Use	9%	N/A	N/A
	Occasional Use	12%	N/A	N/A
	Frequent Use	20%	N/A	N/A
Had sex with 4+ people, ever	Rare Use	16%	NA	NA
	Occasional Use	24%	NA	NA
	Frequent Use	47%	NA	NA
Bullied someone, past 30 days	Rare Use	15%	NA	NA
	Occasional Use	21%	NA	NA
	Frequent Use	28%	NA	NA

¹ For more information on marijuana and other substances, resources, and services available visit:

http://healthvermont.gov/adap/drugs/marijuana.aspx.; http://parentupvt.org/; https://teens.drugabuse.gov/drug-facts/marijuana. ² Interpreting the Data: These tables demonstrate the association between marijuana use and other behaviors. It is important to remember that YRBS data does not indicate causality. Thus, we cannot say that marijuana use causes a student to use other substances or experience other risky behaviors, only that there is a correlation between frequency of marijuana use and these behaviors and perceptions. NA Too few students

For questions, please contact: Kristen Murray, Ph D, Kristen.murray@vermont.gov.

